15 to 22 GHz Standard Gain Horn Antenna WG19


P/N **QSH19S20S**

S/N **4272**

Date: **08-Apr-13** File: **D1084A**

Contents: Summary

Antenna Gain Beamwidth VSWR



Q-par Angus Ltd Barons Cross Laboratories Leominster Herefordshire HR6 8RS UK







Commercial in Confidence

INTRODUCTION

This report is produced for - 0
The report covers full electrical testing.

MEASURED RESULTS

ANTENNA GAIN

This is calculated by reference to standard gain horn antennas.

The gain measurement is cross checked with reference to the antenna beamwing with an estimated error of +/- 0.5 dB

SUMMARY OF RESULTS

Frequency (GHz)	15 to 22 GHz
Connector type	SMA jack
VSWR	< 1.6 : 1
Gain	17 to 21dBi
Power Handling	20 Watt c.w.
Weight	346 gms.
Size - max.	69 mm x 49 mm external aperture
	156 mm long (inc.mount plate)
Mounting	Mounting Plate 50 mm x 50 mm
	4 holes, diameter 4.1, 38 mm centres

Q-par Angus Ltd Barons Cross Laboratories Leominster Herefordshire HR6 8RS UK







ANTENNA GAIN

Q-Par Angus Ltd has calibrated the component(s) below in accordance with documente using test equipment and standards whose accuracy is traceable to National Standards

Accuracy - Antenna Patterns +/- 0.5 degree Gain +/- 0.5 dB

Date of Calibration 08-Apr-13

Q-Par Ref. D1084A

Customer 0

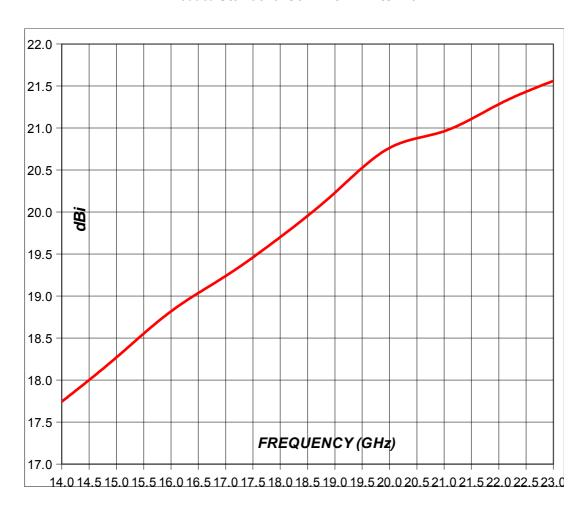
Manufacturer Q-Par Angus

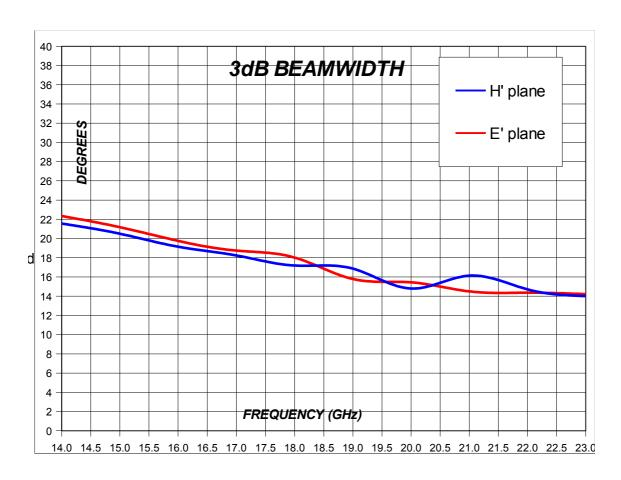
Part No. QSH19S20S

Frequency Range 15 to 22 GHz

Serial No. 4272

Product Standard Gain Horn Antenna





Measured Beamwidths

